

EPC DATA SUBMITTAL PACK

Customizable Pump Data Sheet for RFQ (with limited scope of supply)

Specifications and Performance Data Sheet

GODD_EPC_Pump_Data_Sheet (v2.3).xlsx Page 1

									1		
Requester's LOGO		NATURAL GAS OPERATED DOUBLE DIAPHRAGM							Document No C		
Requester 3 2000		PUMP DATA SHEET							Revision No.		
				•	J.V.I. D	AIA OIIE	•	Item No.			
For:	Proposal	□ Purc	hase 🗖	As Built							
1 Contract No.					,						
2 Purch Order											
Tag/Item No. Client Name:											
5 Location:											
6 Service Area:			Hazardous	Area Classi	fication: Zoi	ne Group	Class Other:	Unclassified (non-Haz	zardous) 🗆		
7 Applicable Standards:											
8 Manufacturer:							Quantity: Pumps in O	peration:	Spare(s):		
9 Pump Size :							OPERATING CONDITIONS &	LIQUID CHARACT	TERISTICS (for each numn)		
10 Liquid End:							Service / Duty (Intermittent/Continuous)	LIQUID CHARACI	TEMSTICS (for each pullp)		
11 Gas End (Center Section):							Fluid Pumped:				
12 Connections:	Size Af	NSI Rating Fa	се Туре	Position			Corrosion/Erosive Due To:	%F / %C			
13 Suction: 14 Discharge:				Top Bottom			Liquid Temperature (PT): Ambient Temperature:	°F / °C °F / °C			
15 Gas Inlet:				N/A			Specific Gravity @Duty PT:				
16 Hydrotest Pressure:			500 p				Viscosity @Duty PT:	cps			
17 No. of Diaphragm Chambers: 18 Inlet and Outlet Valve Type:			2				Vap. Pressure @Duty PT Discharge Pressure	psia/bara psig/barg			
19 Pump Type:							Suction Pressure	psig/barg psig/barg			
20							Capacity @ PT:	gpm / m3/hr			
21 22							Gas Supply Pressure:	psig/barg			
23							Gas Supply Pressure: NPSH Available	psig/barg FT/M			
24							H ₂ S Concentration	ppvm			
25							Solids	Size / % Conc			
MATERIALS								PERFORMANCE			
26 Diaphragms: 27 Check Valve Balls/Flaps:							Rated Capacity (GPM/M3/Hr): NPSH Required (FT/M):				
28 Check Valve Seats:							Max Gas Consumption: (scfm / m3/hr)				
29 Gas Valve O'rings:							Max Gas Inlet Pressure :(psig/barg)				
30 Gas Valve Gaskets							Max Discharge Pressure: (psig/barg)				
31 Suction Manifold 32 Discharge Manifold							LAB TEST	REQUIRED	WITNESSED		
33 Inlet Gas Inlet Valve							Hydrostatic Test:	REQUIREE	WITHESSED		
34 Inlet Gas Regulator (Max 100 psig							Performance Test:				
35 Inlet Gas Filter							Snoop Test: (see line 57 below)				
36 37							Other:				
37					S	SCOPE OF SUPPL	Other:	1			
38 Pump Type/Design:						001110130111					
39 Compressed natural gas power		diaphragm pun	пр								
40 Bolted fluid and gas housing co41 NPT threaded or ANSI flanged		id connections									
42 Main gas valve and pilot valve	to be repaira	able or replace:	able without	disconne	ecting proce	ess fluid connecti	ons or disassembling fluid housings				
43 Natural gas exhaust to be a sir	ngle connect	tion			O I		J				
44 Materials of Construction:	a hausings										
45 Aluminum or stainless steel ga46 Aluminum or stainless steel liq		 S									
47 Nitrile or PTFE diaphragms	. 3-										
48 Nitrile or PTFE check balls49 Nitrile or Viton gas end seals											
50 Diaphragm connecting rod to b	e 416 stainle	ess steel or 316	3 stainless s	teel							
51 Certifications:											
52 CSA certified to ANSI LC6-2008 Na53 CSA certified to Technical Informa					m Dur '	Canada)					
53 CSA certified to Technical Informa54 Meets NACE MR0175/ISO 15156 N			as Operated	ומאווים	iii Puttips (C	Calldud)					
55 ATEX Certified: Group II, Category	2 (Aluminum		sings); Group	II, Catego	ory 1 (Stainl	less steel gas and f	uid housings)				
56 Manufacturing and Production			(f2 - :	- II		3	- L (450 DOLL				
57 100% testing of gas-containing58 All parts of the pump subjected							er hour at 150 PSI test pressure test of 5 times the maximum rated ope	erating pressure			
							nnection and each metal component	g proodure			
60 Temperature Limits:											
61 Minimum: -10°F (-23°C)											
62 Maximum: 180°F (82°C) REMARKS											
64											
63 64 65 66 67 68											
67											
68											

DATA SHEET Specifications & Performance

Certified Quality







Quality System ISO9001 Certified



Environmental Management System ISO14001 Certified





Certified to CSA Technical Letter No, R-14




Certified to ANSI LC6-2008

Warren Rupp, Inc. A Unit of IDEX Corporation 800 N. Main St., Mansfield, Ohio 44902 USA Telephone 419.524.8388 Fax 419.522.7867 WWW.SANDPIPERPUMP.COM

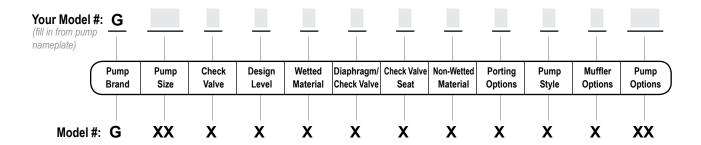


© Copyright 2013 Warren Rupp, Inc. All rights reserved





Explanation of Pump Nomenclature



Pump Brand

G Natural Gas Operated

Pump Size

15 1½'

Check Valve Type

B Ball

Design Level

1 Design Level

Wetted Material

S Stainless Steel

A Aluminum

Diaphragm/Check Valve Materials

B Nitrile/Nitrile

T PTFE -Nitrile/PTFE

5 Nitrile/PTFE

Check Valve Seat

T PTFE

S Stainless Steel

A Aluminum

Non-Wetted Material Options

- A Painted Aluminum
- **B** Unpainted Aluminum with Stainless Steel Gas Valve
- D Unpainted Aluminum with Stainless Steel Gas Valve with FKM O-rings
- X Unpainted Aluminum
- 0 Unpainted Aluminum/FKM Elastomers
- V Unpainted Aluminum/FKM Elastomers
- Stainless Steel/ S02/304 SS Hardware
- T Stainless Steel/ 316 Stainless Hardware
- 7 Painted Stainless Steel
- 8 Stainless Steel/FKM Elastomers
- 9 Painted Stainless Steel/FKM Elastomers

Porting Options

- N NPT Threads
- B BSP (Tapered) Threads
- R 150# Raised Face 1 1/2" ANSI Flange w/ Threaded Pipe Connections
- N 150# Welded Raised Face 1 1/2" ANSI Flanged Manifolds

Pump Style

S Standard

Muffler Options

X No Muffler *

Your Serial #: (fill in from pump nameplate)

ATEX Detail





II 1G c T5 II 3/1 G c T5 II 1D c T100°C †

I M1 c I M2 c

Models equipped with Wetted Option S Non-Wetted Options S, T, 7, 8, or 9, Pump Option X.

Note: See ATEX Explanation of EC-Type Certificate





II 2G c T5 II 3/2 G c T5 II 2D c T100°C †

Models equipped with Wetted Options A or S, All Non-Wetted Options, Pump Option X.

Note: See ATEX Explanation of Type Examination Certificate

Performance G15 METALLIC

SUCTION/DISCHARGE PORT SIZE

· 1½"

CAPACITY

• 0 to 106 gallons per minute (0 to 401 liters per minute)

GAS DISTRIBUTION VALVE

· No-lube, no-stall design

SOLIDS-HANDLING

• Up to .25 in. (6mm)

HEADS UP TO

 100 psi or 231 ft. of water (7 bar or 70 meters)

MAXIMUM OPERATING PRESSURE

100 psi (7 bar)

DISPLACEMENT/STROKE

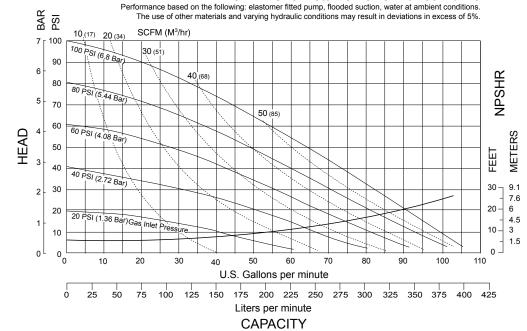
.41 Gallon / 1.55 liter

SHIPPING WEIGHT

- · Aluminum 53 lbs. (24kg)
- Stainless Steel 95 lbs. (43kg)

These pump models are designed to pump the following fluids: Crude Oil, Salt Water, Drilling Mud, Condensate, Lubrication Oils, Glycol, Caustic Liquids, and Acids."

MODEL G15 Metallic Performance Curve



Exhaust Gas: The exhausted natural gas must be vented to a low pressure safe location in accordance with local fire safety and environmental codes, or in the absence of local codes, an industry or nationally recognized code having jurisdiction over the specific installations, and/or CAN/CGA B149, Installation Codes

Materials

Material Profile:	Operating Temperatures:		
CAUTION! Operating temperature limitations are as follows:	Max.	Min.	
FKM: (Fluorocarbon) Shows good resistance to a wide range of oils and solvents; especially all aliphatic, aromatic and halogenated hydrocarbons, acids, animal and vegetable oils. Hot water or hot aqueous solutions (over 70°F(21°C)) will attack FKM.	350°F 177°C	-40°F -40°C	
Nitrile: General purpose, oil-resistant. Shows good solvent, oil, water and hydraulic fluid resistance. Should not be used with highly polar solvents like acetone and MEK, ozone, chlorinated hydrocarbons and nitro hydrocarbons.	190°F 88°C	-10°F -23°C	
Virgin PTFE: (PFA/TFE) Chemically inert, virtually impervious. Very few chemicals are known to chemically react with PTFE; molten alkali metals, turbulent liquid or gaseous fluorine and a few fluoro-chemicals such as chlorine trifluoride or oxygen difluoride which readily liberate free fluorine at elevated temperatures.	220°F 104°C	-35°F -37°C	

Maximum and Minimum Temperatures are the limits for which these materials can be operated. Temperatures coupled with pressure affect the longevity of diaphragm pump components. Maximum life should not be expected at the extreme limits of the temperature ranges.

Metals:

Stainless Steel: Equal to or exceeding ASTM specification A743 CF-8M for corrosion resistant iron chromium, iron chromium nickel and nickel based alloy castings for general applications. Commonly referred to as 316 Stainless Steel in the pump industry.

For specific applications, always consult the Chemical Resistance Chart.

Ambient temperature range: -20°C to +40°C

Process temperature range: -20°C to +80°C for models rated as category 1 equipment

-20°C to +100°C for models rated as category 2 equipment

In addition, the ambient temperature range and the process temperature range do not exceed the operating temperature range of the applied non-metallic parts as listed in the manuals of the pumps.



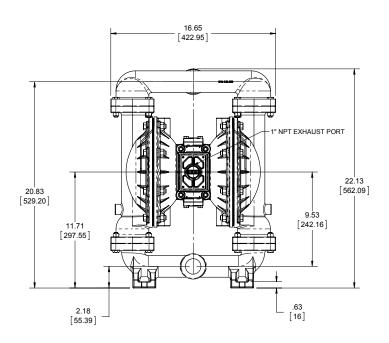
WWW.SANDPIPERPUMP.COM

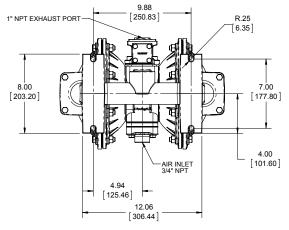
Dimensional Drawings

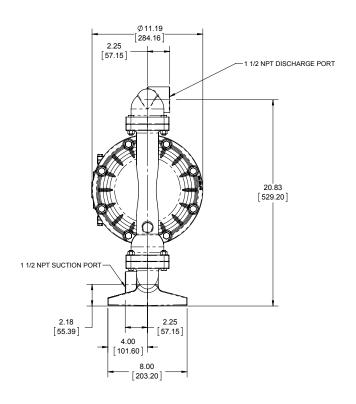
G15 Metallic - NPT

Dimensions in inches (mm dimensions in brackets). Dimensional Tolerance:±1/8" (± 3mm)

The dimensions on this drawing are for reference only. A certified drawing can be requested if physical dimensions are needed.





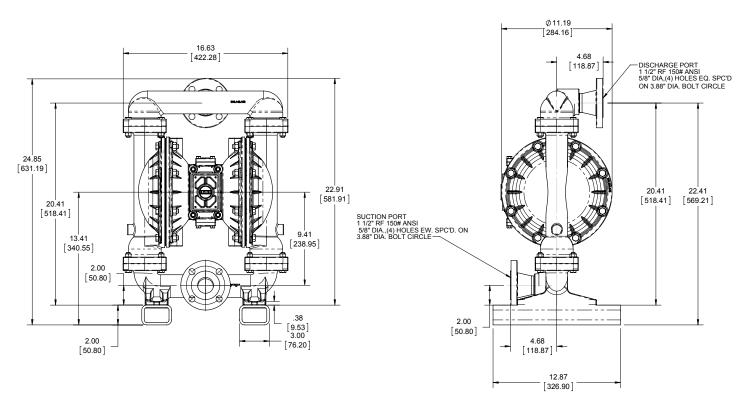


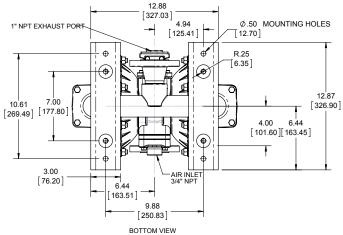


Dimensional Drawings

G15 Metallic - ANSI FlangeDimensions in inches (mm dimensions in brackets). Dimensional Tolerance:±1/8" (± 3mm)

The dimensions on this drawing are for reference only. A certified drawing can be requested if physical dimensions are needed.





Written Warranty

5 - YEAR Limited Product Warranty

Quality System ISO9001 Certified • Environmental Management Systems ISO14001 Certified

Warren Rupp, Inc. ("Warren Rupp") warrants to the original end-use purchaser that no product sold by Warren Rupp that bears a Warren Rupp brand shall fail under normal use and service due to a defect in material or workmanship within five years from the date of shipment from Warren Rupp's factory. Warren Rupp brands include SANDPIPER®, MARATHON®, PortaPump®, SludgeMaster™ and Tranquilizer®.

~ See complete warranty at www. sandpiperpump.com/About/guaranteesandwarranties.html ~

WARREN RUPP, INC.º

Declaration of Conformity

Manufacturer: Warren Rupp, Inc.®, 800 N. Main Street, P.O. Box 1568, Mansfield, Ohio, 44901-1568 USA

Certifies that Air-Operated Double Diaphragm Pump Series: HDB, HDF, M Non-Metallic, S Non-Metallic, M Metallic, S Metallic, T Series, G Series, U Series, EH and SH High Pressure, RS Series, W Series, SMA and SPA Submersibles, and Tranquilizer Surge Suppressors comply with the European Community Directive 2006/42/EC on Machinery, according to Annex VIII. This product has used Harmonized Standard EN809:1998+A1:2009, Pumps and Pump Units for Liquids - Common Safety Requirements, to verify conformance.

Signature of authorized person

David Roseberry

Printed name of authorized person

Revision Level: F

October 20, 2005

Date of issue

Engineering Manager

Title

August 23, 2012

Date of revision





WARREN RUPP, INC.®

EC Declaration of Conformity

In accordance with ATEX Directive 94/9/EC, Equipment intended for use in potentially explosive environments.

Manufacturer: Warren Rupp, Inc.®, A Unit of IDEX Corportion 800 North Main Street, P.O. Box 1568, Mansfield, OH 44901-1568 USA

EN 60079-25: 2004

For pumps equipped with Pulse Output ATEX Option KEMA Quality B.V. (0344)

AODD Pumps and Surge Suppressors

For Type Examination Designations

AODD (Air-Operated Double Diaphragm) Pumps

EC Type Examination Certificate No. Pumps: KEMA 09ATEX0071 X

KEMA Quality B.V. Utrechtseweg 310

6812 AR Arnhem, The Netherlands

Applicable Standard: EN13463-1: 2001,

EN13463-1, 2001, EN13463-5; 2003





Tranquilizer®



DATE/APPROVAL/TITLE: 27 MAY 2010

David Roseberry, Engineering Manager

ATEX Summary of Markings

Туре		Marking		Listed In	Non-Conductive Fluids
Pump types, S1F, S15, S20, and S30 provided with the pulse output option		II 2 G Ex ia c IIC T5 II 3/2 G Ex ia c IIC T5 II 2 D Ex c iaD 20 IP67 T100°C	KEMA 09ATEX0071 X CE 0344	KEMA 09ATEX0071 X KEMA 09ATEX0071 X KEMA 09ATEX0071 X	No Yes Yes
Pump types, S1F, S15, S20, and S30 provided with the integral solenoid option		II 2 G EEx m c II T5 II 3/2 G EEx m c II T5 II 2 D c IP65 T100°C	KEMA 09ATEX0071 X CE 0344	KEMA 09ATEX0071 X KEMA 09ATEX0071 X KEMA 09ATEX0071 X	No Yes Yes
Pump types, HDB1½, HDB40, HDB2, HDB50, HDB3, HDF1, HDF25, HDF2, HDF3M, PB¼, S05, S1F, S15, S20, S30, SB1, SB25, ST1½, ST40, G15, G20, and G30, without the above listed options, no aluminum parts	⟨£x⟩	II 1 G c T5 II 3/1 G c T5 II 1 D c T100°C I M1 c I M2 c		KEMA 09ATEX0071 X KEMA 09ATEX0071 X KEMA 09ATEX0071 X KEMA 09ATEX0071 X KEMA 09ATEX0072 X	No Yes Yes No Yes
Pump types, DMF2, DMF3, HDB1½, HDB40, HDB2, HDB50, HDB3, HDF1, HDF25, HDF2, HDF3M, PB½, S05, S1F, S15, S20, S30, SB1, SB25, SE½, ST1, ST25, ST1½, ST40, U1F, G05, G1F, G15, G20, and G30		II 2 G c T5 II 3/2 G c T5 II 2 D c T100°C	KEMA 09ATEX0072 X CE	KEMA 09ATEX0072 X KEMA 09ATEX0072 X KEMA 09ATEX0072 X	No Yes Yes
Surge Suppressors all types		II 2 G T5 II 3/2 G T5 II 2 D T100°C	KEMA 09ATEX0073 CE	KEMA 09ATEX0073 KEMA 09ATEX0073 KEMA 09ATEX0073	No Yes Yes

EC Type Certificate No. Pumps: KEMA 09ATEX0071 X Type Certificate No. Pumps: KEMA 09ATEX0072 X Type Certificate No. Suppressors: KEMA 09ATEX0073