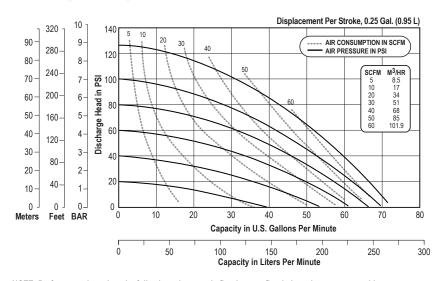
E4 DATA SHEET

SPECIFICATIONS & PERFORMANCE

1 1/2" Food Processing

with Metal Center Section

PERFORMANCE

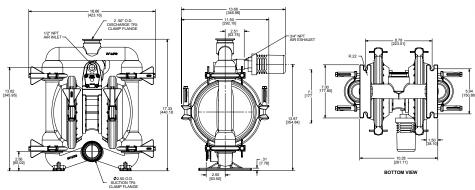


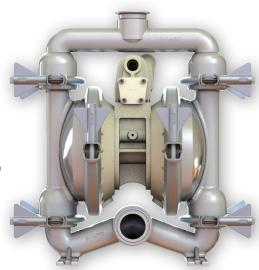
NOTE: Performance based on the following: elastomeric fitted pump, flooded suction, water at ambient conditions. The use of other materials and varying hydraulic conditions may result in deviations in excess of 5%.

SPECIFICATIONS

Flow Rate
Adjustable to0-71 gpm (268 lpm)
Port Size
Suction 2" Tri-Clamp
Discharge 2" Tri-Clamp
Air Inlet 1/2" NPT
Air Exhaust
Suction Lift
Dry
Wet
Max Solid Size (Diameter)
Max Noise Level 101 dB(A)
Shipping Weights
Stainless Steel 57 lbs (25.85 kg)

DIMENSIONS







Warren Rupp, Inc. | A Unit of IDEX Corporation 800 North Main Street | Mansfield, OH 44902 USA Phone: 419.526.7296 | Fax: 419.526.7289

VERSAMATIC.COM

e4mdlAdsFP-rev0519

©Copyright 2019 Warren Rupp, Inc. All Rights Reserved.